



Existing Trees - For management proposals refer to Tree Management drawing

Proposed Trees - 18 - 20 cm girth underground guyed and planted in 1800 x 1800mm pits. Salix and Alder planting - (Notch planting whips at 3 per m2 allowance for 15% feathred pit planted.)

3 per m2 allowance for 15% feathred pit planted.) on slopes

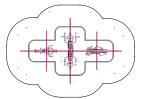
Timber seating - built into the slope.

Sheffield cycle stands

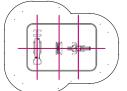
Safety surfacing - Rubber crumb around fitness equipment. New fence double bow top fencing around north park boundary.

Sports Pitch Surfacing

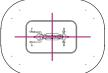
Grass seeding with Bodpave mesh reinforcement



Full Body Multi Gym by Scotplay



Leg Press/ Bench Press by Scotplay



Chest Press/ Seated Row by Scotplay



Treadmill & Oblique by Scotplay

